

## Model **N940** [Near Infrared]



The NewDEL™ NIR product group of fiber-coupled LEDs combines narrowband output at wavelengths targeting key NIR applications. As with other narrowband models in the NewDEL™ incorporates controller and driver circuitry and uses PWM dimming exclusively to prevent wavelength drift. Contact us if you need wavelengths not already listed on our website.



# VDC POWER O TRIGGER &

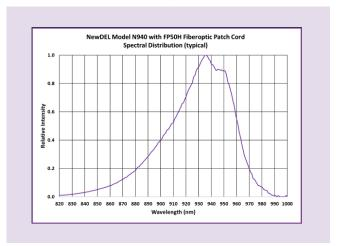
#### REAR PANEL

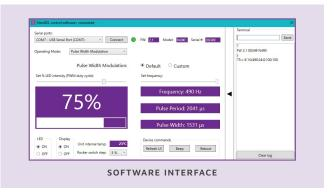
#### **SPECIFICATIONS**

- Center wavelength: 940 nm
- FWHM: 40 nm
- Recommended fiber patch cable: Model FP50H, High -OH Silica Optical Fiber, NA 0.50
  - Optical power emitted (typical maximum): 120 mW
- SMA905 connector (FC option upon request)

#### **APPLICATIONS**

- Vein viewers (medical device)
- Iris recognition (biometrics)
- LED phototherapy on nerve regeneration
- Non-invasive blood glucose sensor

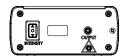


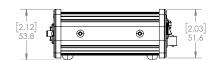




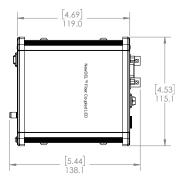


## **NewDEL™** Dimensions









# **NewDEL™ Specifications**

Optical coupling	SMA 905 type connector for multi-mode optical fibers with core diameters up to 1000 µm (FC connector optional) 53.8
Optical output power (typical)	120 mW
Center Wavelength	940 nm +/- 5 nm
Operating modes - Pulse Width Modulation	Default 490Hz Custom (user set) 1-500Hz
Operating modes - Internal Trigger	Set Pulse Delay 10ms – 32s Set Pulse Duration 10ms – 32s
Operating modes - External Trigger	LED output controlled by 0-5V TTL
Serial Interface	RS-232, DB-9 female Converter cable RS-232 to USB-A (FTDI) is included
Trigger connector	Optically isolated BNC, 50 Ohms for External Trigger mode Cable not included
Monitor connector	BNC, 50 Ohms for reading PWM or pulse waveform Cable not included
Manual operation	Front panel intensity switch for Pulse Width Modulation mode Step size set by software; 1, 2, 4, 5, or 10 percent
Remote Operation - Software	Windows based GUI, available by download
Remote Operation - Programmability	Serial commands are provided to control a unit and query its status using a terminal program or other suitable programming systems
Front Panel Display	Passive Matrix OLED, can be deactivated through software % PWM Intensity or trigger operating mode with frequency
Thermal management	Passive cooling via conduction Internal temperature sensor/monitor readable by software
Power supply	Universal AC/DC Wall adapter, 90 to 264VAC at 47 to 63Hz input 12V 12W output, 1.5 m cord length, DOE VI Efficiency, Class B EMI, Safety Approvals: cUL/UL, RCM, CB, CE (international socket blade options)
Dimensions/Weight	4.7 x 4.5 x 2.0 in (119.1 x 115.1 x 51.6 mm) / 1.1 lbs (0.5 kg)

### Peripherals & Accessories











